

Essentials of Java Performance Tuning



Dr Heinz Kabutz Kirk Pepperdine
Java Champions



Our Typical Story

- Customer JoGoSlo Ltd calls us in desperation
 - Millions of Rands invested
 - Users complain about poor performance
 - Customers consider abandoning the project
- Developers in a panic
 - 6 man months already invested with no results
 - Can almost reproduce the problem
 - Still had some ideas what to do
 - However management has lost confidence
- We have 5 days to diagnose problem



Solve All Your Performance Problems





Authors of Talk

- Kirk Pepperdine
 - Engaged around the world to solve Java performance problems
 - http://www.javaperformancetuning.com





Authors of Talk

Heinz Kabutz

- The Java Specialists' Newsletter
- Based in Cape Town, South Africa
- Moving to Crete, Greece towards end of 2006
- http://www.javaspecialists.co.za





Project in Crisis

- What do people do under stress?
 - Decision making skills are much impaired
 - Not in learning mode
 - Almost impossible to introduce new tools
 - Tend to rely on the familiar
- Performance tuning requires own skillsets
 - Takes time to learn
 - When is a good time to learn CPR?



Panic Attack

- Lots of finger pointing between groups
- Without real evidence developers start to guess
 - Start changing code (that's what developers do)
 - Convert Vector to ArrayList
 - Convert String to StringBuffer
 - Add more threads
 - Add more memory
 - Focus on database interactions
 - with unpredictable results...
- How do we avoid this?

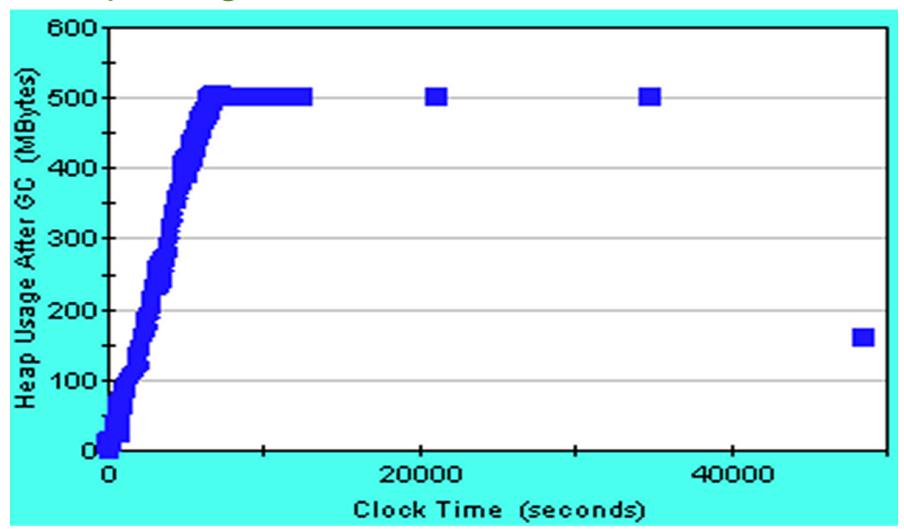


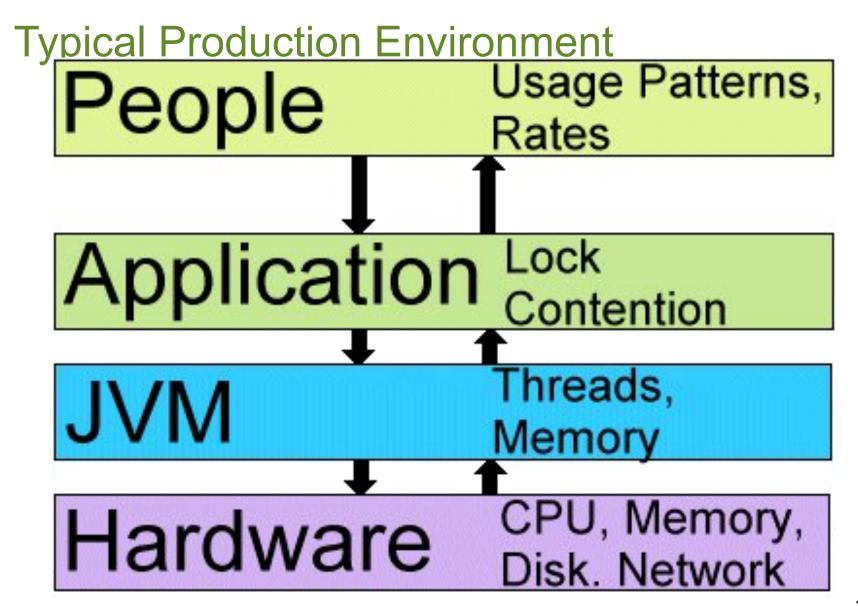
Measure,

don't guess!



Heap Usage after GC







Hardware Resources

Hardware

CPU, Memory, Disk. Network



Java Virtual Machine Resources





Application

Application Lock Contention



People

People

Usage Patterns, Rates

- System usage patterns
 - What they are doing?
- Rate of doing work?



Forward Propagation of Actions

- People telling application what to do
- Application tells the JVM what it needs done
 - Direct consequence of what the people are asking
 - And how application was coded
- JVM tells the hardware what it needs done
 - Direct consequence of what the application is asking
 - And how JVM was coded and configured



Backward Propagation of Trouble

- If hardware does not have enough capacity, people will see bad response times
- If JVM is incorrectly configured, people will see bad response times
- If application is suffering from contention, people will see bad response times
- Therefore, the only information you start with is that people are experiencing poor response times
- What to do next?

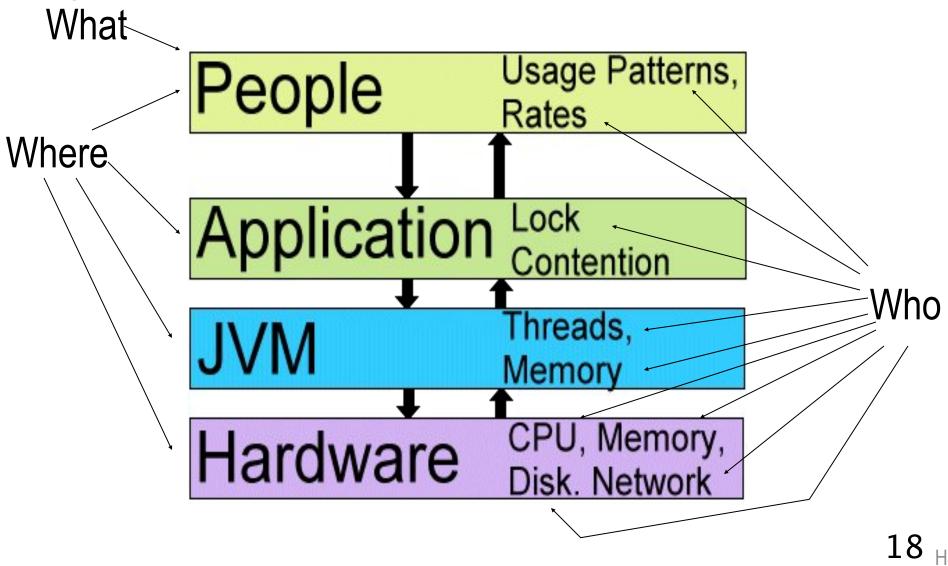


W5 of Investigative Journalism

- Five questions asked by investigators:
 - Who?
 - Which resource is exhibiting the problem?
 - What?
 - Observation: what do the users see?
 - Where?
 - Which layer is exhibiting the problem?
 - When?
 - Are there any peculiarities about when the problems occur?
 - Why?
 - An explanation of the observation from system perspective



Typical Production Environment





Plan of Action

- Review or set the performance targets
- Layer by layer performance investigation
- Start with hardware
 - Work outward until we find overextended resource
- Need a repeatable test
 - Need to know what the people are doing
 - Need a test harness
 - Need a realistic test environment



JoGoSlo Test Environment

- Database did not have adequate amount of data
 - Solution: Cloned the production database
- Did not have a test harness
 - Solution: Introduced Apache JMeter



Test Harness

- Software that simulates realistic user activity
 - Includes normal activity, coffee breaks, user mistakes
 - People will use system in unexpected ways
- Good test harness:
 - Easily scripted to create our usage patterns
 - Randomize test data input
 - Ability to randomize think times
 - Validate responses from server
 - Monitor response times and other system parameters

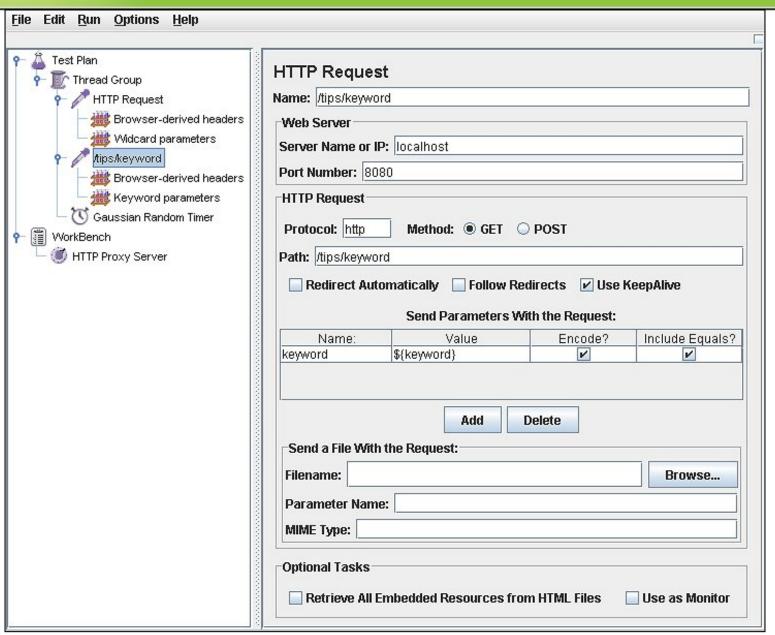


Test Harness: Apache JMeter

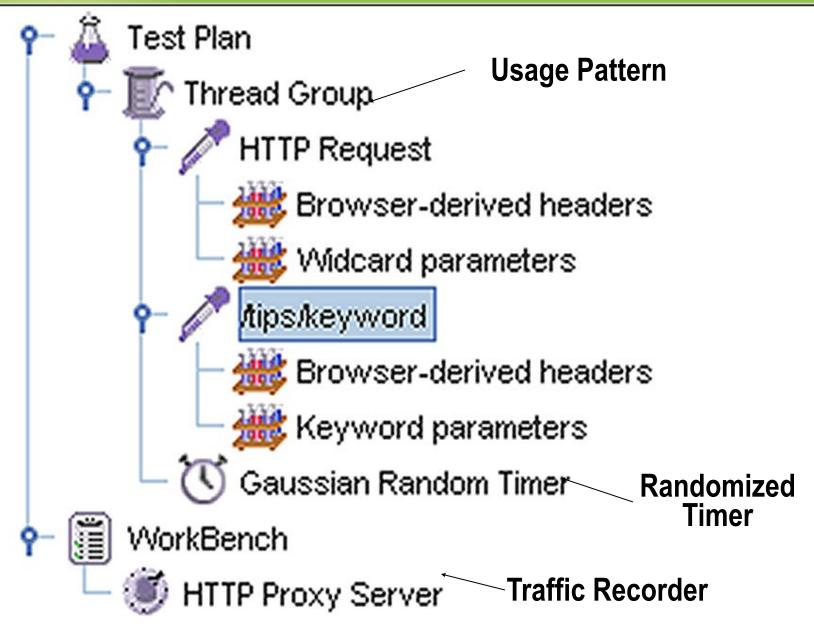
- Project by Apache Software Foundation
 - Open source
- Used extensively for testing web applications
 - Can also be applied in other environments
- http://jakarta.apache.org/jmeter/index.html



Design Patterns Course









HTTP Request			
Name: /tips/keyword			
Web Server			
Server Name or IP: localhost			
Port Number: 8080			
HTTP Request			
Protocol: http Method: @ GET O POST			
Path: /tips/keyword			
Redirect Automatically Follow Redirects V Use KeepAlive			
Send Parameters With the Request:			
Name:	Value	Encode?	Include Equals?
keyword	\${keyword}		
Parameterised input			
Add Delete			

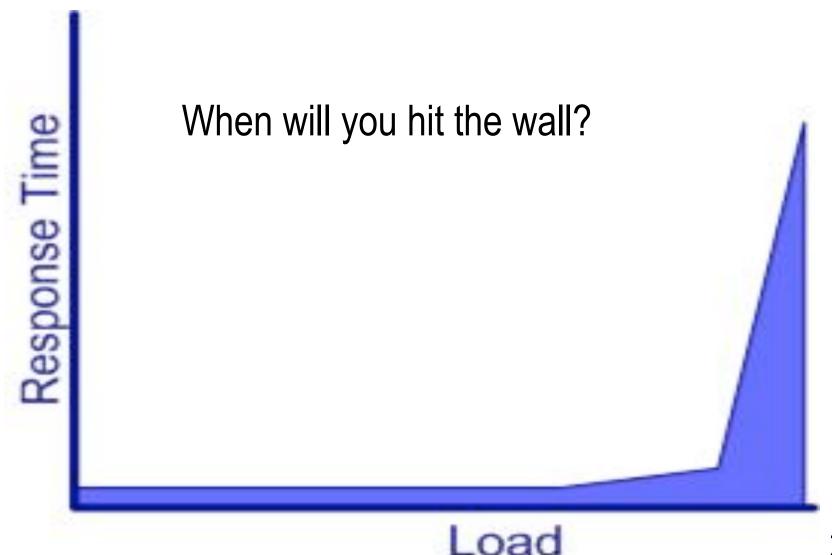


Realistic Test Environment

- Production environment?
 - Not desirable and usually not an option
- QA environment should
 - Perfectly resemble your production environment
 - Data sizes, memory sizes, cache sizes, disk speeds, network speeds, should be the same
 - May need to consider the "when"
 - Sometimes have to add external elements to test
- Don't extrapolate!
 - You do not know when you will hit the wall



Performance Wall





Who and Where

- Turn on monitoring of hardware
- Use the "what" to turn on additional low-impact monitoring, such as:
 - Verbose GC logging
 - -Xloggc:<filename>
 - JDBC logging
 - e.g. p6spy
 - JNI logging
 - RMI logging
 - Socket logging
- Beware of Heisenberg Uncertainty!
 - "You can't observe a system without affecting the system"



Run the Benchmark

- Isolate your system
- Start system from known consistent point
- Run JMeter or other test harness against system
- Observe if the "what" matches the users' experiences
- Failures in the system should invalidate the run
- Record everything
 - Start time, end time, observations, response time, configurations, date of birth, starsign, basically anything that you might or might not need
 - Use a physical notepad mouse in left hand



How Long is Each Run?

- System must be in a steady state
 - Issues about test harness that need to be considered
 - Beyond the scope of this talk
- System should exhibit the problems experienced by users
- Can be 30 seconds or 30 days
 - Typically an hour
- Burn in the problem



Analysis

- Hardware
 - Carefully examine the output from monitoring and eliminate underutilised components from the list
 - Fully utilised components are bottlenecks
- CPU
 - Look at execution profile, such as –Xrunhprof
- Memory
 - Look at GC, caching, large DB queries, memory leaks
- IO Wait
 - Will prevent CPU from being fully utilised
- If no hardware bottlenecks, look at the JVM layer



Java Virtual Machine

- Assuming hardware does not show problem
- Heap memory
 - Not enough memory in virtual machine
- Lock Contention
 - Excessive stop-the-world garbage collection
- If no JVM bottlenecks, look at application layer



Java Application Layer

- Thread lock contention
 - Only thing that you would not have diagnosed by now
 - Get thread dump
 - See what they are waiting on
 - Eliminate the expected
- If you have not found the problem by now, examine your testing process
 - It might help confirming that you have correctly simulated the users
 - Go visit the floor
 - Examine run logs



Bluedragon ThreadDump

```
Full thread dump Java HotSpot(TM) Server VM (1.4.2 08-b03 mixed mode):
 "RMI ConnectionExpiration-[192.168.0.15:34113]" daemon prio=1 tid=0x0892f658 nid=0x2d7a
   waiting on condition [5b86f000..5b86f494]
  at java.lang.Thread.sleep(Native Method)
  at sun.rmi.transport.tcp.TCPChannel$Reaper.run(TCPChannel.java:447)
  at java.lang.Thread.run(Thread.java:534)
 "RMI TCP Connection (902)-192.168.0.15" daemon prio=1 tid=0x41e112b8 nid=0x2d7a runnable
    [5ccff000..5ccff414]
  at java.net.SocketInputStream.socketRead0(Native Method)
  at java.net.SocketInputStream.read(SocketInputStream.java:129)
  at java.io.BufferedInputStream.fill(BufferedInputStream.java:183)
  at java.io.BufferedInputStream.read(BufferedInputStream.java:201)
  - locked <0x49978800> (a java.io.BufferedInputStream)
  at java.io.FilterInputStream.read(FilterInputStream.java:66)
  at sun.rmi.transport.tcp.TCPTransport.handleMessages(TCPTransport.java)
  at sun.rmi.transport.tcp.TCPTransport$ConnectionHandler.run(TCPTransport)
  at java.lang.Thread.run(Thread.java:534)
```



Bluedragon ThreadDump

```
"PingThread-8692809" daemon prio=1 tid=0x081a3058 nid=0x2d7a waiting on condition
  [5bda9000..5bda9294]
at java.lang.Thread.sleep(Native Method)
at org.exolab.jms.client.rmi.RmiJmsConnectionStub$PingThread.run(
   RmiJmsConnectionStub.java:249)
"EventManagerThread" daemon prio=1 tid=0x083101f8 nid=0x2d7a in Object.wait()
  [5caa9000..5caa9514]
at java.lang.Object.wait(Native Method)
- waiting on <0x47aa2800> (a java.lang.Object)
at java.lang.Object.wait(Object.java:429)
at org.exolab.jms.events.BasicEventManager.run(BasicEventManager.java)
- locked <0x47aa2800> (a java.lang.Object)
at java.lang.Thread.run(Thread.java:534)
"PingThread-18183604" daemon prio=1 tid=0x08136dc8 nid=0x2d7a waiting on condition
  [5cc7f000..5cc7f494]
at java.lang.Thread.sleep(Native Method)
at org.exolab.jms.client.rmi.RmiJmsConnectionStub$PingThread.run(
  RmiJmsConnectionStub.java:249)
```



Bluedragon ThreadDump

```
"RMI RenewClean-[192.168.0.15:34113]" daemon prio=1 tid=0x081a2c68 nid=0x2d7a in
   Object.wait() [5ba10000..5ba10594]
at java.lang.Object.wait(Native Method)
- waiting on <0x4858a940> (a java.lang.ref.ReferenceQueue.java:111)
- locked <0x4858a940> (a java.lang.ref.ReferenceQueue.java:111)
- locked <0x4858a940> (a java.lang.ref.ReferenceQueue$Lock)
at sun.rmi.transport.DGCClient$EndpointEntry$RenewCleanThread.run(
   DGCClient.java:500)
at java.lang.Thread.run(Thread.java:534)

"BoundedThreadPool0-33" prio=1 tid=0x41ec8710 nid=0x2d7a in Object.wait()
   [5ca29000..5ca29594]
at java.lang.Object.wait(Native Method)
- waiting on <0x47a5> (a org.mortbay.thread.BoundedThreadPool$PoolThread)
at org.mortbay.thread.BoundedThreadPool$PoolThread.run(BoundedThreadPool)
- locked <0x47a520b8> (a org.mortbay.thread.BoundedThreadPool$PoolThread)
```



```
"BoundedThreadPool0-32" prio=1 tid=0x5a159ed0 nid=0x2d7a runnable [5c9a9000..5c9a9614] at java.net.SocketInputStream.socketRead0(Native Method) at java.net.SocketInputStream.read(SocketInputStream.java:129) at org.mortbay.io.bio.StreamEndPoint.fill(StreamEndPoint.java:99) at org.mortbay.jetty.bio.SocketConnector$Connection.fill(SocketConnector) at org.mortbay.jetty.HttpParser.parseNext(HttpParser.java:257) at org.mortbay.jetty.HttpParser.parseAvailable(HttpParser.java:192) at org.mortbay.jetty.HttpConnection.handle(HttpConnection.java:293) at org.mortbay.jetty.bio.SocketConnector$Connection.run(SocketConnector) at org.mortbay.thread.BoundedThreadPool$PoolThread.run(BoundedThreadPool) - locked <0x47a521f8> (a org.mortbay.thread.BoundedThreadPool$PoolThread)
```



```
"BoundedThreadPool0-31" prio=1 tid=0x5ad60d78 nid=0x2d7a runnable [5c929000..5c929694] at org.mortbay.jetty.HttpGenerator.prepareBuffers(HttpGenerator.java:878) at org.mortbay.jetty.HttpGenerator.flushBuffers(HttpGenerator.java:681) at org.mortbay.jetty.HttpGenerator.complete(HttpGenerator.java:671) at org.mortbay.jetty.HttpConnection.doHandler(HttpConnection.java:388) at org.mortbay.jetty.HttpConnection.access$1500(HttpConnection.java:38) at org.mortbay.jetty.HttpConnection$RequestHandler.headerComplete(
   HttpConnection.java:598) at org.mortbay.jetty.HttpParser.parseNext(HttpParser.java:487) at org.mortbay.jetty.HttpParser.parseAvailable(HttpParser.java:196) at org.mortbay.jetty.HttpConnection.handle(HttpConnection.java:293) at org.mortbay.jetty.bio.SocketConnector$Connection.run(SocketConnector) at org.mortbay.thread.BoundedThreadPool$PoolThread.run(BoundedThreadPool) - locked <0x47a52158> (a org.mortbay.thread.BoundedThreadPool$PoolThread.
```



```
"BoundedThreadPool0-30" prio=1 tid=0x41e2f878 nid=0x2d7a in Object.wait()
  [5c8a9000..5c8a9714]
at java.lang.Object.wait(Native Method)
- waiting on <0x47a5> (a org.mortbay.thread.BoundedThreadPool$PoolThread)
at org.mortbay.thread.BoundedThreadPool$PoolThread.run(BoundedThreadPool)
- locked <0x47a52298> (a org.mortbay.thread.BoundedThreadPool$PoolThread)
"BoundedThreadPool0-29" prio=1 tid=0 \times 5a4c5650 nid=0 \times 2d7a in Object.wait()
  [5c828000..5c828794]
at java.lang.Object.wait(Native Method)
- waiting on <0x47a5> (a org.mortbay.thread.BoundedThreadPool$PoolThread)
at org.mortbay.thread.BoundedThreadPool$PoolThread.run(BoundedThreadPool)
- locked <0x47a52108> (a org.mortbay.thread.BoundedThreadPool$PoolThread)
"BoundedThreadPool0-28" prio=1 tid=0x5a4c53f8 nid=0x2d7a runnable [5c7a8000..5c7a8814]
at java.net.SocketInputStream.socketRead0(Native Method)
at java.net.SocketInputStream.read(SocketInputStream.java:129)
at org.mortbay.io.bio.StreamEndPoint.fill(StreamEndPoint.java:99)
at org.mortbay.jetty.bio.SocketConnector$Connection.fill(SocketConnector)
at org.mortbay.jetty.HttpParser.parseNext(HttpParser.java:257)
at org.mortbay.jetty.HttpParser.parseAvailable(HttpParser.java:192)
at org.mortbay.jetty.HttpConnection.handle(HttpConnection.java:293)
at org.mortbay.jetty.bio.SocketConnector$Connection.run(SocketConnector)
```



```
"BoundedThreadPool0-27" prio=1 tid=0 \times 41 = 6a640 nid=0 \times 2d7a in Object.wait()
  [5c728000..5c728894]
at java.lang.Object.wait(Native Method)
- waiting on <0x47a5> (a org.mortbay.thread.BoundedThreadPool$PoolThread)
at org.mortbay.thread.BoundedThreadPool$PoolThread.run(BoundedThreadPool)
- locked <0x47a52338> (a org.mortbay.thread.BoundedThreadPool$PoolThread)
"BoundedThreadPool0-26" prio=1 tid=0 \times 41e693f8 nid=0 \times 2d7a in Object.wait()
  [5c6a8000..5c6a8914]
at java.lang.Object.wait(Native Method)
- waiting on <0x47a5> (a org.mortbay.thread.BoundedThreadPool$PoolThread)
at org.mortbay.thread.BoundedThreadPool$PoolThread.run(BoundedThreadPool)
- locked <0x47a52248> (a org.mortbay.thread.BoundedThreadPool$PoolThread)
"BoundedThreadPool0-25" prio=1 tid=0x086b1c50 nid=0x2d7a in Object.wait()
  [5c628000..5c628994]
at java.lang.Object.wait(Native Method)
- waiting on <0x47a4> (a org.mortbay.thread.BoundedThreadPool$PoolThread)
at org.mortbay.thread.BoundedThreadPool$PoolThread.run(BoundedThreadPool)
- locked <0x47a4e180> (a org.mortbay.thread.BoundedThreadPool$PoolThread)
```



- According to client, system was idle
 - Did not accept any more connection requests
- Let's go back a few slides...
 - Why was HttpGenerator.prepareBuffers() being called?



```
"BoundedThreadPool0-31" prio=1 tid=0x5ad60d78 nid=0x2d7a runnable [5c929000..5c929694] at org.mortbay.jetty.HttpGenerator.prepareBuffers(HttpGenerator.java:878) at org.mortbay.jetty.HttpGenerator.flushBuffers(HttpGenerator.java:681) at org.mortbay.jetty.HttpGenerator.complete(HttpGenerator.java:671) at org.mortbay.jetty.HttpConnection.doHandler(HttpConnection.java:388) at org.mortbay.jetty.HttpConnection.access$1500(HttpConnection.java:38) at org.mortbay.jetty.HttpConnection$RequestHandler.headerComplete(
   HttpConnection.java:598) at org.mortbay.jetty.HttpParser.parseNext(HttpParser.java:487) at org.mortbay.jetty.HttpParser.parseAvailable(HttpParser.java:196) at org.mortbay.jetty.HttpConnection.handle(HttpConnection.java:293) at org.mortbay.jetty.bio.SocketConnector$Connection.run(SocketConnector) at org.mortbay.thread.BoundedThreadPool$PoolThread.run(BoundedThreadPool) - locked <0x47a52158> (a org.mortbay.thread.BoundedThreadPool$PoolThread)
```



Addressing the Problem

- Add more hardware
 - Often the cheapest solution
 - 100% CPU is it possible to add faster CPU?
 - May not always solve the problem



Java Virtual Machine Tuning

- Configuration
 - e.g. heap sizing, hotspot compilers, etc.



Application Code

- Otherwise, all roads lead back to application
 - Implies coding changes
 - Expensive, time consuming, error prone
 - Need good regression testing
- Well designed code makes changes easier
 - DRY (don't repeat yourself)
 - SRP (single responsibility principle)
 - Correct design patterns
 - http://www.javaspecialists.co.za



Application Profiling

- Java has built-in profiling tools
- Run the JVM with –Xrunprof
- Other alternatives available from
 - http://www.javaperformancetuning.com

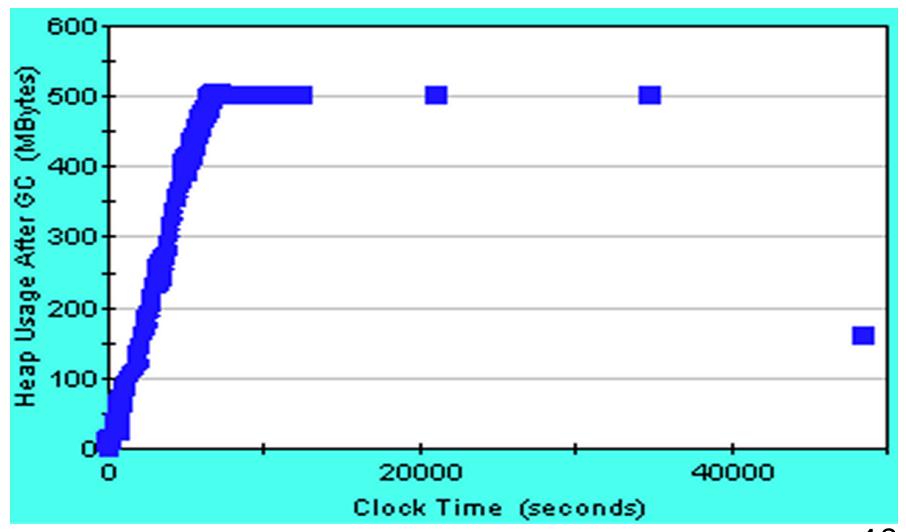


This is the Why!

- Profiling is the measurement that tells us "why"
 - From there we can implement the fix
- Run benchmark to ensure problem solved
- Regression test
- Have you reached your performance target?
 - If not, start from the beginning and find next bottleneck
 - When problem #1 is solved, problem #2 might be gone
 - Avoid fixing more than one problem at a time



Heap Usage after GC





JoGoSlo Why?

- Discussions with client suggested database caching
 - Suspected cached "SELECT * FROM very_large_table"
- Investigation confirmed memory leak
- Troublesome point
 - Users claimed application sometimes recovered
- Question: is this from the database interaction or a memory leak in a long-term temporary object?
- Hypothesis: Memory leak could be from HTTPSession



JoGoSlo Why?

- HTTPSession timeout correlated strongly with decrease in memory
 - Confirmed with memory profiler
 - Output from memory profilers is often very confusing for large systems
 - This additional information helped us filter the memory profiler
 - Bingo!
- The HTTPSession was found to be retaining session object, due to the improper scoping of Struts Sessions



Conclusion

- Don't measure, guess ...
 - Then call us!



Essentials of Java Performance Tuning

Dr Heinz Kabutz heinz@javaspecialists.co.za Kirk Pepperdine kirk@kodewerk.com